


HOW TO SPEAK CONFIDENTLY IN ENGLISH

Clara Evi Citraningtyas, Ph.D.

5 KEY TIPS


to DELIVER PUBLIC SPEAKING CONFIDENTLY in ENGLISH

- 1. Konsentrasi pada pesan, bukan *grammar*.
- 2. Kurangi 'filler'.
- 3. Gunakan alat bantu
- 4. Prepare and Practice
- 5. Evaluasi



Message First,

then *pronunciation*





Tata bahasa --> penting. Lebih penting --> pesan

People can still understand the same:

- I go to UPJ campus next week --> grammarly wrong
- I will go to UPJ campus next week --> grammarly correct

Important note: grammar IS still IMPORTANT

CORRECT PRONUNCIATION



- Check the correct pronunciation.

Visit online dictionary.

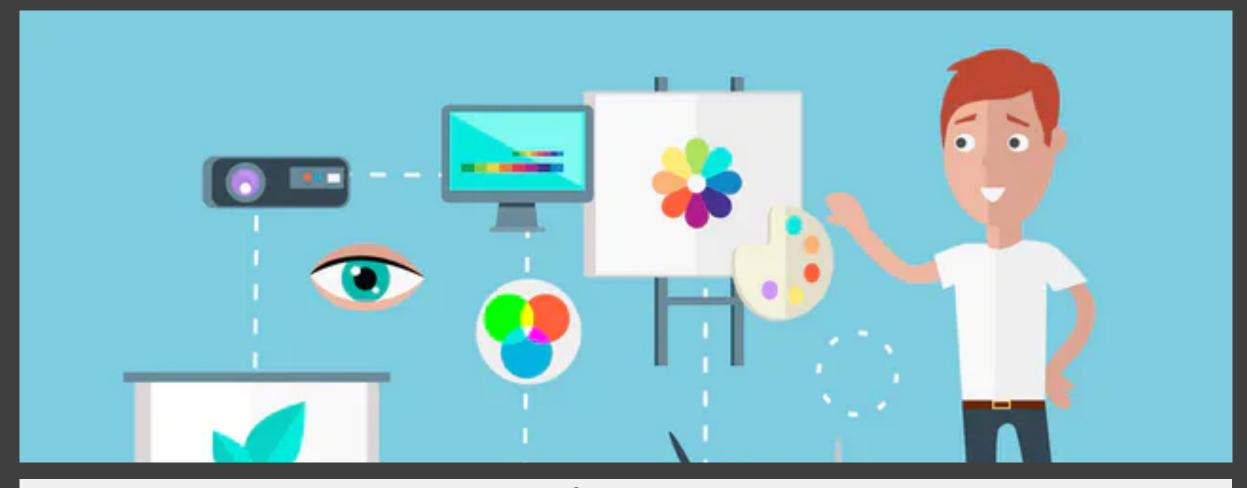


No need to apologize about your language

It's not your native language, it is human to make mistakes

REDUCE FILLERS

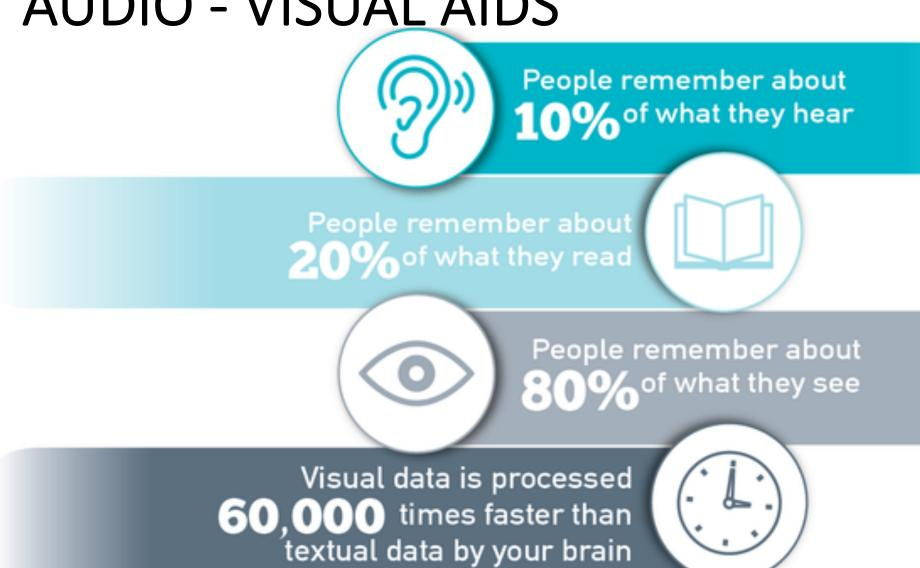




Use Aids

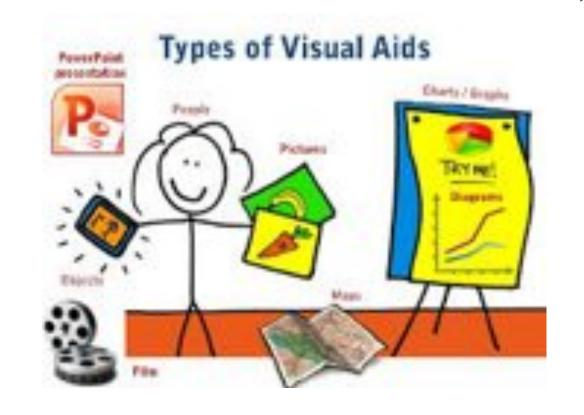
- Audio
- Visual

AUDIO - VISUAL AIDS



Different Audio-Visual Aids


- Powerpoint
- Pictures
- Graph
- Video



PREPARE

- Research your topic
- Research your audience
- Prepare your notes
- Practice





PRACTICE

- 1. Say it out loud
- 2. Practice in front of a mirror
- 3. Record your voice
- 4. Ask a friend to give feedback



EVALUATION

1. Tonton rekamannya

2. Minta pendapat teman

3. Minta pendapat ahli

4. Catat kelebihan dan kekurangan



TUGAS

Please make a presentation in English, with the duration of 3 – 5 minutes.

Choose one of the topics below:

a. About a memorable time

b. About a hobby

c. About a good book you have read

Upload on YouTube. Submit the link @ Collabor.

